### POSC05200A-micro series

5V / 2A Wall mounted type AC/DC adaptor



**■** Features:

- Universal AC input / Full range
- ErP step II / CEC level VI compliance
  - MTBF > 100.000 h
- Protections: Overload / Short circuit / Over Voltage

CONSTANT VOLTAGE









MODEL	POSC05200A-micro
OUTPUT	
Rated Voltage	5V
Rated Current	2A
Current Range	0 ÷ 2A
Rated Power	10W
Line Regulation	± 5%
Load Regulation	± 5%
Tolerance [3]	± 8%
Ripple & Noise (max.) [2]	120mV <sub>P-P</sub>
Rise Time [4]	30ms / 230VAC at 10% to 90% load
Hold up Time (typ.)	3ms / 230VAC at full load

INPUT		
Voltage Range	90 ÷ 264VAC	
Frequency Range	47 ÷ 63Hz	
Efiiciency (typ.)	78.70% - Input115/230Vac / Average(25%+50%+75%+100%)/4	
AC Current (typ.)	0.4A / 230VAC	
No load Power Consumption (max.)	<0.10W	

PROTECTIONS	
Overload	2.2A-4.0A
	Auto-recovery.
Short Circuit	Type: hiccup mode, auto-recovery.
Over Voltage	Type: auto-recovery.

# POSC05200A-micro series



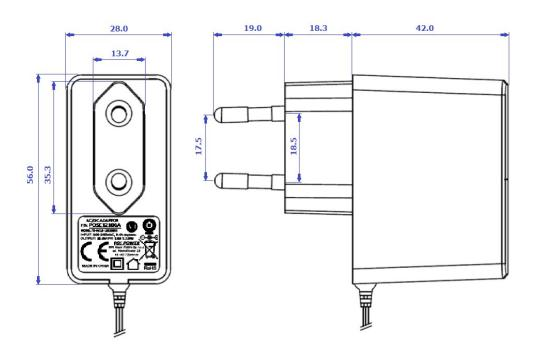
5V / 2A Wall mounted type AC/DC adaptor

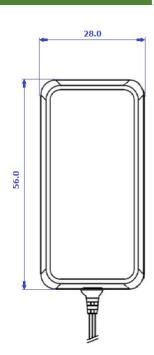
WORKING ENVIRONMENT		
Working Temperature	-5°C ÷ 40°C	
Working Humidity	5 ÷ 95% RH non-condensing	
Storage Temperature and Humidity	-40°C ÷ 85°C, 5 ÷ 90% RH non-condensing	

SAFETY and EMC REGULATIONS	
Safety Standards	Compliance to EN 62368
Withstand Voltage	IN/OUT: 3.6kVAC
Isolation Resistance	IN/OUT: 50MΩ/500VDC/25°C/70%
EMC Emission	Compliance to EN55032
EMC Immunity	Compliance to EN61000-4-2, -3, -4, -5
Harmonic Current	Compliance to EN61000-3-3; EN61000-3-2

OTHERS		
DC wire and plug	Wire: 20AWG*2C, length = 1500mm	Plug: micro USB
Net Weight / Dimensions	82g / 56.0 x 28.0 x 42.0mm (L x W x H)	

#### **MECHANICAL SPECIFICATION**



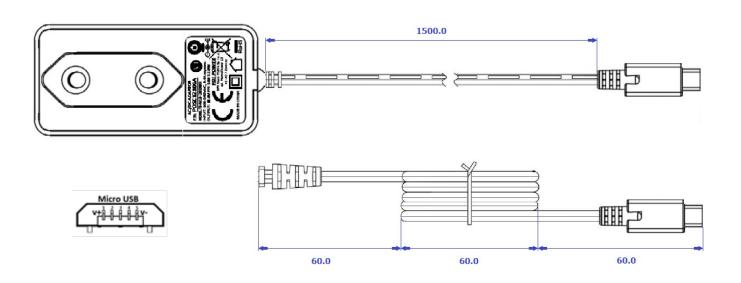


## POSC05200A-micro series



5V / 2A Wall mounted type AC/DC adaptor

### MECHANICAL SPECIFICATION: DC wire and plug



- $1. \ \textit{All parameters NOT specially mentioned are measured at 230 VAC input, rated load and 25 ^{\circ}\textit{C of ambient temperature}.}$
- 2. Ripple & noise are measured at 20MHz of bandwidth by using a 12" twisted pair-wire terminated with a  $0.1\mu F$  i  $47\mu F$  parallel capacitor.
- 3. Tolerance includes set up tolerance, line regulation and load regulation.
- 4. Setup and rise time is measured from 0 to 90% rated output voltage.
- 5. Power supply is considered as component not indented to apply by end-user. Power supply meets safety and EMC standards however the final equipment with power supply must be re-quality to comply with EMC Directives.